

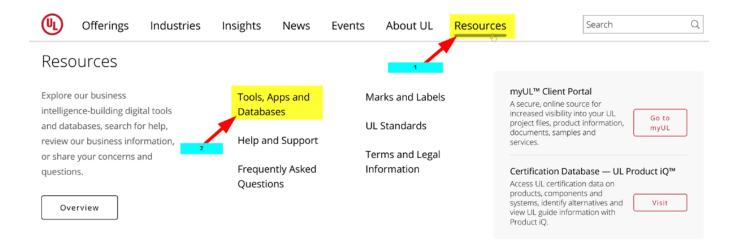
How to locate a UL Listed Lightning Protection System Installer

Step 1 - Go to www.ul.com



 Scroll down to the Featured Tools section to find the Product iQ tool

- Alternatively, you can select "Resources" at the top of the UL page.
- Then choose "Tools, Apps, and Databases".



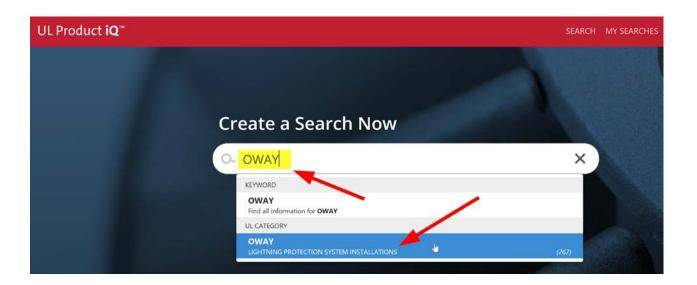


- Once you have located the UL Product iQ tool, then open it by double clicking anywhere in the box.
- You will need to register to use this Product iQ search engine.
 - Registration is free and only takes a few minutes.
- Once registered and logged in, you can utilize the search feature.

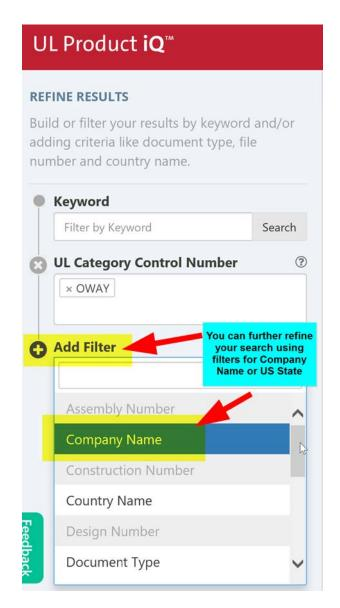
Step 2 - The search page (as shown below) is where you can enter the UL Category

Control Number (CCN) or other keyword

- For example: Enter OWAY
 - o OWAY is the CCN for UL Lightning Protection System Installers







Click on Add Filter to further refine your search.

 For example, you can search by Company Name, or Country, or US State to locate UL Listed Lightning Protection System Installers under the OWAY category for the filter criteria selected

Search results are displayed on the righthand side of the page.

 You can then select any of the links to get additional information on the UL Listed LPS Installer



- If you have any questions about the UL Lightning Protection System program:
 - Please contact UL Customer Service at 1-877-854-3577 / 1-877-ULhelps
 - o Or via e-mail at <u>LightningProtection@ul.com</u>